ENVIRONMENTAL PRODUCT DECLARATION

as per ISO 14025 and EN 15804+A1

Owner of the Declaration	FMI Fachverband Mineralwolleindustrie e.V.
Programme holder	Institut Bauen und Umwelt e.V. (IBU)
Publisher	Institut Bauen und Umwelt e.V. (IBU)
Declaration number	EPD-FMI-20210021-IBG1-EN
Issue date	24.03.2021
Valid to	23.03.2026

Mineral wool insulation (high bulk density range) FMI Fachverband Mineralwolleindustrie e.V.



www.ibu-epd.com | https://epd-online.com







1. General Information

e.V. Programme holder IBU – Institut Bauen und Umwelt e.V. Panoramastr. 1 10178 Berlin Germany	density range) Owner of the declaration FMI Fachverband Mineralwolleindustrie e.V. Friedrichstraße 95 10117 Berlin Germany
Declaration number EPD-FMI-20210021-IBG1-EN	Declared product / declared unit This EPD describes the environmental impacts of 1 m unfaced or uncoated mineral wool insulation material (stone wool or glass wool) in the high bulk density range above 120 kg/m ³ , with a declared bulk density of 152 kg/m ³ . In addition, the environmental impacts of three facings (glass veil, mineral coating and reinforce aluminium foil) based on 1 m ² are listed in the appendix.
This declaration is based on the product category rules: Mineral insulating materials, 12.2018 (PCR checked and approved by the SVR)	Scope: This Environmental Product Declaration is a generic EPD of the FMI association. The life cycle assessmen presented in the EPD refers to the life cycle of 1 m ³ mineral wool in the high bulk density range
Issue date 24.03.2021	(> 120 kg/m³) of the following members of the Fachverband Mineralwolleindustrie e.V. (FMI):
Valid to 23.03.2026	- DEUTSCHE ROCKWOOL GmbH & Co. KG: Flechtingen, Gladbeck and Neuburg plants - Knauf Insulation GmbH: Bernburg and St. Egidien plants
	 SAINT-GOBAIN ISOVER G+H AG: Bergisch Gladbach, Ladenburg, Lübz and Speyer plants URSA Deutschland GmbH: Delitzsch plant
	The data used cover 100 % of the annual production the FMI members in Germany. This EPD is mainly based on production data for the reference year 2019, collected in the plants and weighted by mass-based production volume. As a result of averaging, an average bulk density of 152 kg/m ³ is obtained for mineral wool insulation materials in the high bulk density range.
	The owner of the declaration shall be liable for the underlying information and evidence; the IBU shall no be liable with respect to manufacturer information, life cycle assessment data and evidences. The EPD was created according to the specification of <i>EN 15804+A1</i> . In the following, the standard will simplified as <i>EN 15804</i> .
	Verification
Man Poten	The standard <i>EN 15804</i> serves as the core PCR Independent verification of the declaration and data
Dipl. Ing. Hans Peters	according to ISO 14025:2010
(chairman of Institut Bauen und Umwelt e.V.)	Minke
Dr. Alexander Röder	Matthias Klingler (Independent verifier)



2. Product

2.1 Product description/Product definition

Mineral wool is the generic term for insulating materials made of glass wool and stone wool. These are noncombustible insulating materials, which consist mainly of amorphous fibres obtained from a silicate melt.

The mineral wool insulation materials described in this declaration are produced in the form of rolls, boards and mats in the high bulk density range (> 120 kg/m^3). The ready-made products are supplied in thicknesses between 10 mm and 400 mm.

For certain applications, the insulation materials are provided with a functional facing on one or both sides. The environmental effects of the facings are shown in the appendix on the basis of 1 m^2 .

For the placing on the market of the product in the European Union/European Free Trade Association (EU/EFTA) (with the exception of Switzerland) Regulation (EU) No. 305/2011 (CPR) applies. The products require a declaration of performance taking into account DIN EN 13162 (Thermal insulation products for buildings). DIN EN 14303 (Thermal insulation products for building equipment and industrial installations) or DIN EN 14064-1 (Thermal insulation products for buildings - In-situ formed loosefill mineral wool (MW) products - Part 1: Specification for the loose-fill products before installation) in combination with EAD 040729-00-1201 (Thermal insulation made of loose-fill mineral wool) and the CE marking. The respective national regulations apply to its use.

2.2 Application

Mineral wool insulation materials are used in buildings and industrial plants for thermal insulation as well as noise and fire protection. The main application areas of the products declared in this EPD are:

- All areas of application according to *DIN 4108-10* for wall, ceiling and roof applications with the specified requirements regarding thermal and sound insulation and the mechanical properties

Technical insulation and building services (e.g. insulation of pipes for ventilation, heating and hot water, district heating pipelines, boilers and equipment)
Fire protection elements and industrial applications (e.g. air-conditioning ducts, fire protection doors, prefabricated components, chimney systems, cable penetration sealing)

2.3 Technical Data

Technical data

Name	Value	Unit
Declared value for thermal conductivity according to EN 13162 or EN 14064	0.030-0.045	W/(mK)
Calculation value for thermal conductivity according to DIN 4108-4	0.031 - 0.046	W/(mK)
For technical insulation data according to EN 14303	please refer to product data sheets	
Water vapour diffusion resistance factor according	1	-

to EN 13162		
For products with aluminium facing	please refer to EN 14303 and the manufacturers' product data sheets	
For products with aluminium facing	please refer to the manufacturers' product data sheets.	
Continuous glowing combustion	does not show propensity for continuous smouldering according to EN 16733	
Sound absorption coefficient according to EN 13162 or EN 14303	please refer to the manufacturers' product data sheets	
Bulk density	> 120	kg/m3
Compressive strength / compressive stress according to EN 13162 or EN 14303: please refer to the manufacturers' product data sheets	0-90	kPA
Formaldehyde emissions according to EN 16516	< 120	µg/m³

For further technical data, please refer to the manufacturers' product data sheets.

Performance data of the product in accordance with the declaration of performance with respect to its essential characteristics according to:

- *EN 13162*, Thermal insulation products for buildings – Factory-made mineral wool (MW) products and *EN 14303*, Thermal insulation products for building equipment and industrial installations – Factory-made mineral wool (MW) products – Specification

2.4 Delivery status

The mineral wool insulation materials described in this declaration are produced in various package sizes and dimensions, for example as boards, mats or rolls, in the high bulk density range (> 120 kg/m³). The ready-made products are supplied in thicknesses between 10 mm and 400 mm. Details can be found in the manufacturers' delivery programs or can be obtained from the manufacturer.

2.5 Base materials/Ancillary materials

The composition of the raw materials and auxiliaries used depends on the manufacturer and product:

- **Stone wool** consists mainly of naturally occurring stones such as diabase, basalt, dolomite, phonolite (max. 50 mass %) and cement-bonded bricks (max. 100 mass %). The cement-bonded bricks contain cement, recycled stone wool waste (production residues, construction waste and demolition waste) and other (secondary) raw materials.

- The main raw materials for **glass wool** production are recycled glass (max. 80 mass %), dolomite, limestone (max. 20 mass %), sand (max. 20 mass %),



soda (max. 15 mass %) and borates (max. 8 mass %) as well as recycled production residues.

The cross-linking of the fibres is achieved by using 2-8 % binder (mainly urea-modified phenol-formaldehyde resin or based on vegetable starch). Furthermore, small amounts (< 0.5 %) of mineral oil, adhesive agents and hydrophobic agents are used.

For the facings and coatings, textile glass fibres, binders, magnesium carbonate and aluminium foil are used as basic and auxiliary materials.

Recycled material can account for up to 80 % of the raw materials used. The average "recycled content" is: - "Pre-consumer" (secondary materials without internal waste): 9 %

- "Post-consumer" (e.g. construction waste and demolition waste): 3 %

The product/article/at least one partial article contains substances listed in the *ECHA Candidate List* (status: 16.01.2020) exceeding 0.1 percentage by mass: no.

This product/article/at least one partial article contains other CMR substances in categories 1A or 1B which are not on the *ECHA Candidate List*, exceeding 0.1 percentage by mass: no.

Biocide products were added to this construction product or it has been treated with biocide products (this then concerns a treated product as defined by the *Biocidal Products Regulation*): no.

2.6 Manufacture

For production, the required quantities of the raw materials are weighed, mixed and fed into a melting furnace. The raw materials are melted in a furnace at temperatures of approx. 1,400-1,500 °C.

The manufacture of the fibres depends on the product. Three processes are used:

Rotary process (mainly glass wool): After passing the melting furnace, a thin jet of glass is led into a rapidly rotating metal basket where it is ejected through thousands of small holes in the outer wall of the basket. The resulting filaments are drawn out into fibres using a gas burner and compressed air.
 Cascade centrifugal process (stone wool): After passing the cupola furnace, a thin jet of the liquid melt

is directed onto rapidly rotating metal wheels. Their rotational movement spins the meti into fibres.

- **Steam-Blown process** (stone wool): After passing the melting furnace, the glass melt flows through many nozzles. The resulting filaments are drawn out into fibres by compressed air or high-pressure steam.

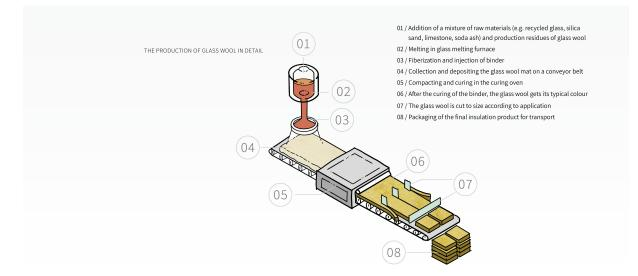
To ensure dimensional stability and to reduce dust and make the fibres water-repellent, they are sprayed with an aqueous solution of binder, dust-binding oil, adhesive agent and - depending on the product silicones. They are then placed on conveyor belts under negative pressure.

Facings can then be applied optionally. (The corresponding environmental impacts for this are specified in the Appendix.)

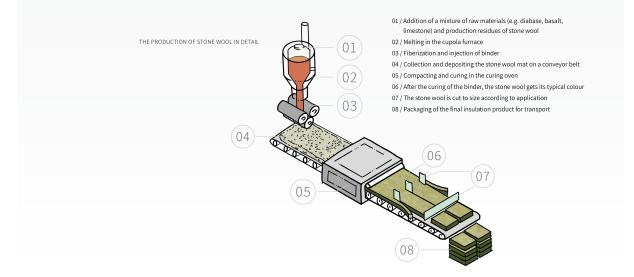
In a curing oven, which runs continuously, the binder is cured at above 200 °C. The structure and density of the product are adapted to the exact application requirements.

The mineral wool is cut according to the desired size and shape, for example in the form of rolls, mats or boards. The finished products are packed and prepared for shipping.

Cut-offs and other mineral wool residues are returned to the production process.







Quality assurance:

- RAL-GZ 388

- Factory production control and third-party monitoring in accordance with CE marking according to European regulations

- KEYMARK according to *Insulation KEYMARK* Scheme Rules 2.1; for technical insulation according to VDI 2055 according to KEYMARK Scheme Rules and AGI-Q 132

- EUCEB

Quality management system according to *ISO 9001* For technical insulation, *VDI 2055 / AGI-Q 132* (depending on the product)

2.7 Environment and health during manufacturing

Since 01.06.2000, a ban on the production, placing on the market and use of mineral wool insulation materials which do not fulfil the exemption criteria of Annexe II to § 16 Paragraph 2 of the Ordinance on Hazardous Substances (GefStoffV) and Appendix 1 to § 3 of the Chemicals Prohibition Ordinance (ChemVerbotsV) has been in force in Germany. At the same time, the exception criteria of Note Q of the CLP Regulation (EC) No 1272/2008 must be fulfilled. Regarding the production, the regulations of the Technical Instructions on Air Quality Control (TA Luft) apply.

During the entire manufacturing process, no health protection measures exceeding the legally defined health and safety measures for commercial enterprises are required.

The manufacturers have environmental management systems according to *ISO 14001* and attach great importance to the environmental friendliness of the production facilities:

- The exhaust air produced during manufacture is cleaned by various filter systems and partially treated in an afterburner system. Heat exchangers are used to recover the energy for the production process. Separated dust is reused as raw material.

- Production-related waste water is treated internally and returned to the production process

- Noise protection measurements have shown that all values determined inside and outside the production facilities are below the requirements which apply in Germany. Noise-intensive parts of the facility, such as

the fiberizing process, are encapsulated accordingly with constructional measures.

2.8 Product processing/Installation

The recommendations on product usage depend on the product and system and are described in the brochures and data sheets.

Mineral wool products can temporarily cause itching of the skin due to the mechanical effects of the fibres. However, mineral wool fibres do not cause chemical or allergic reactions. To avoid unnecessary fibre release, occupational health and safety measures according to section 4 of *DGUV Information 213-031* 'Activities with mineral wool insulation materials (glass wool, stone wool)' must be observed:

- Prefer prefabricated mineral wool insulation materials. These can either be supplied by the manufacturer or cut to size centrally at the construction site.

- Unpack insulation materials only at the workplace.

- Do not throw the material.

- Do not use fast-running motor-driven saws without dust extraction.

- Cut on a solid surface with a knife or scissors, do not tear.

- Ensure good ventilation in the workplace. Avoid raising dust.

- Do not sweep dry or blow off dust and dust deposits with compressed air but pick them up with an industry-standard vacuum cleaner (category M) or wet-clean them.

- Keep the workplace clean and clean regularly. Collect offcuts and waste immediately in suitable containers, e.g. bins or plastic bags.

- Wear loose-fitting, closed work clothing and protective gloves made of leather, nitrile-coated cotton or similar.

- Rinse off building dust with water on finishing work.

- Work with your back to the wind and ensure that no employee stands in the dust trail during outdoor activities which create dust, for example during tipping processes.

- It is recommended to wear protective goggles during grinding work.

- After inhalation of released dust, fresh air is to be provided.

- The general dust limit values must be fulfilled.



The rules and regulations of the employer's liability insurance associations and the respective safety data sheets of the building products apply. No special measures are to be taken to protect the environment. Uncontrolled dust emissions must be avoided.

2.9 Packaging

PE films (waste code 15 01 02 according to 2014/955/EU, cardboard (waste code 15 01 01), as well as disposable and reusable wooden pallets (waste code 15 01 03), are used as packaging materials. Except for reusable wooden pallets, all packaging materials are recycled or disposed of via system providers.

2.10 Condition of use

If used as intended, no changes in the composition are to be expected during the use phase. Possible effects caused by extraordinary impacts are described in 2.13.

2.11 Environment and health during use

According to the current state of knowledge, hazards to water, air and soil are not to be expected if the products described are used as intended.

According to *UBA-Text 30/94* 'Investigations regarding indoor contamination through fibrous fine dust from installed stone wool', the concentration of fibrous dust indoors during the use phase is:

- Generally not increased if the thermal insulation is properly installed; this requires the insulation to be clearly separated from the interior (e.g. insulation on exterior walls or insulation behind an impervious moisture barrier and cladding consisting of gypsum board, wooden panels or similar);

- Generally only moderately increased if the mineral wool products are installed in such a manner that there is a direct air exchange with the interior; this is mainly the case in rooms with suspended (acoustic) ceilings without a functional trickle protection;

- Significantly increased (up to several thousand fibres per m³ room air) in isolated cases, e.g. in the case of structural defects or constructions that do not correspond to the state of the art, or temporarily during construction measures being performed on components that contain mineral wool products.

The emissions of formaldehyde and VOCs determined for the declared products are below the detection and evaluation limits. Carcinogens were not found. The use of the products is therefore to be classified as harmless. Tests have shown that mineral wool products are a negligible source of formaldehyde in buildings and therefore pose no health risk to residents or installers.

2.12 Reference service life

No reference service life (RSL) according to *ISO 15686* was determined. Information on the average service life according to *BBSR 2017* can be found in chapter 4, section "Use phase (B1-B7)". The service life of mineral wool is not limited when used properly

3. LCA: Calculation rules

3.1 Declared Unit

This EPD refers to a declared unit of 1 m³ unfaced mineral wool insulation material with a declared bulk

and is only determined by the service life of the building components or the complete building. The insulation performance remains fully intact over the service life. The performance of the insulation can be impaired by extraordinary effects and damage to the construction (see 2.13). According to *DIN EN 16783*, the thermal performance characteristics of thermal insulation materials are normally based on a minimum period of 50 years.

2.13 Extraordinary effects

Fire

The mineral wool insulation materials declared in this EPD are non-combustible and do not show any risk potential regarding smoke production, flaming droplets or toxicity of combustion gases.

Fire safety

Name	Value
Building material class according	A1 A2
to EN 13501-1	AT AZ
Classification for smoke	L a1
production	- s1
Classification for formation of	
flaming droplets/particles	- d0

Water

Exposure to moisture impairs the insulation properties. Mineral wool insulation materials are vapour permeable and dry out on their own when exposed to low levels of moisture. After longer lasting exposure to water (e.g. in the event of flooding or as a result of a water pipe burst), the insulation material must be replaced. Adverse environmental effects or harmful effects on water quality caused by mineral wool are not known.

Mechanical destruction

Not relevant.

2.14 Re-use phase

Mineral wool insulation materials can be reused. Pure and sorted mineral wool can be returned to the production process. Ground mineral wool can also be used as an additive to produce bricks, fibre cement panels and roof tiles.

2.15 Disposal

Mineral wool insulation materials can be disposed of after use at class II and III landfills. In individual cases, the waste may be assigned to class I landfills with the approval of the competent authorities.

Construction site waste and demolition waste from mineral wool insulation materials are collected under waste code 17 06 04 according to *2014/955/EU*.

2.16 Further information

Further information on building with mineral wool insulation materials can be found at: www.fmi-mineralwolle.de

density of 152 kg/m³ (high bulk density range > 120 kg/m³).



Declared Unit

Name	Value	Unit							
Declared unit	1	m ³							
Gross density	152	kg/m ³							
conversion factor [Mass/Declared Unit] (Divisor) (in kg/m³)	152	-							

The declared unit refers to the saleable and packaged end product delivered in mats, boards or rolls. The association average is calculated on the basis of the German plants of the FMI members.

The declared average includes insulation material made of glass wool, stone wool and Ultimate and therefore a production mix of the melting technologies used. The data collected for the average, refers to the mass produced. Except for packaging, this approach is regarded representative, as for production the same manufacturing steps are necessary in the respective plants. Thus, the conversion of the declared unit into a specific product is possible via a mass-related scaling factor.

Facings that are not linearly scalable with the product weight but based on 1 m^2 are not included in the average and are listed in a separate appendix.

3.2 System boundary

The life cycle assessment of mineral wool insulation material includes a *cradle-to-gate* analysis of the products' environmental impacts with options. Subsequent life cycle phases are part of the analysis:

Module A1-A3 | Production stage

The production stage includes the upstream burdens of raw material supply (basalt, dolomite, sand, secondary raw materials, binding agents, etc.), the respective transports and the manufacturing plants of the members of the FMI. The system boundary for secondary raw materials used in production is set after the end of waste status has been reached. The system boundary for secondary raw materials is defined according to *EN 15804*. During production, melting in the melting furnace, fiberization, injection of binder, compacting, curing, cutting and packaging of the mineral wool are considered.

The manufacturing process is modelled based on the primary data of all sites considered.

The production of the facings of mineral wool products is declared in three separate appendices to the EPD.

Module A4 | Transport to construction site

The transport from the plants to the customer is considered as a weighted average based on a representative scenario (360 km truck transport).

Module A5 | Assembly

For installation in the building, a scenario of 2 % waste is declared according to *EURIMA* (2019). The losses during installation are highly dependent on the building geometry and the specific application. Thus, the percentage of waste can vary greatly in the building context and must be adjusted at the building level according to the actual conditions. In addition to the losses during installation, module A5 includes the environmental impacts from the utilization of the packaging of the products.

Module C1 | Deconstruction and demolition

For the disassembly of the mineral wool products, a manual dismantling was assumed. Referring energy demand is considered to be negligible.

Module C2 | Transport to disposal

Module C2 includes the transport to waste treatment. In this case, transport by truck over a transport distance of 50 km is assumed. This corresponds to the recommendations according to *EURIMA* (2019).

Module C3 | Waste processing

The declared scenario assumes landfilling of the mineral wool, therefore no environmental impacts from the waste treatment of the products are declared in C3.

Module C4 | Disposal

Module C4 refers to the emissions from the disposal of the insulation material. The chosen scenario, therefore, includes the environmental burdens of landfilling of the product. The biogenic carbon in the binder of the products is treated as emissions of biogenic CO_2 from the technosphere into the natural environment.

Module D | Benefits and loads beyond the system boundary

In module D the substitution potential from the energy recovery of the packaging is declared.

3.3 Estimates and assumptions

Assumptions and approximations are applied in case of a lack of representative data. All assumptions and approximations are documented precisely and represent a best-guess representation of reality. In case of uncertainty, a conservative approach is chosen.

3.4 Cut-off criteria

The LCA model covers all available input and output flows, which can be represented based on robust data. Data gaps are filled with conservative assumptions from average data (when available) or with generic data and are documented accordingly. Only data with a contribution lower than 1 % were cut off. Thus, no data were neglected, of which a substantial impact is to be expected. All relevant data were collected comprehensively. Cut-off material and energy flows were chosen carefully based on their expected quantitative contribution as well as potential environmental impacts. Thus, it can be assumed that the sum of all neglected input flows does not account for more than 5 % of the total material, water and energy flows. Environmental impacts from the production of machines and infrastructure were not taken into account.

3.5 Background data

This study uses generic background data for the evaluation of upstream environmental impacts from *GaBi*-databases as well as recognised literature sources.

3.6 Data quality

Data collection is based on industry-specific questionnaires. It follows an iterative process clarifying questions via e-mail, telephone calls or in webmeetings. Intensive discussions between the members of the FMI and Daxner & Merl results in an accurate



mapping of product-related material and energy flows. This leads to a high quality of foreground data collected. Data collection relies on a consistent process according to *ISO 14044*. The technological, geographical and time-related representativeness of the database was kept in mind when selecting background data. Whenever specific data were missing, either generic datasets or representative average data were used instead. The implemented *GaBi* background datasets refer to the latest versions available (not more than ten years old) and are carefully chosen.

3.7 Period under review

The life cycle inventory of the association members was collected for the production year 2019; respectively 2018 for the exceptions of Ladenburg and St. Egidien. The data are based on the volumes produced on an annual basis.

3.8 Allocation

Upstream processes in the supply chain are mainly based on *GaBi* background data sets. In mineral wool production, co-products from other production processes, secondary materials as well as internal and external waste are used. These input materials are taken into account according to the specifications of *EN 15804* - Annex A. Co-products from other production processes (e.g. slag) were allocated according to the recommendations of *EURIMA* (2019).

Secondary material (e.g. waste glass) is assumed burden-free. Environmental impacts from transport to the mineral wool plant were taken into account on a manufacturer-specific basis.

External wastes do not reach the end of waste status at the factory gate. Resulting environmental burdens are allocated to the upstream product system in accordance with a consistent polluter-pays principle.

Co-products (e.g. pig iron) are produced in some of the considered plants. Due to the small quantities and thus minor contribution to overall revenue, no co-product allocation of environmental burdens is applied.

3.9 Comparability

Basically, a comparison or an evaluation of EPD data is only possible if all the data sets to be compared were created according to *EN 15804* and the building context, respectively the product-specific characteristics of performance, are taken into account.

The *GaBi* background database was used to calculate the LCA (*GaBi* 10; 2020.2).

4. LCA: Scenarios and additional technical information

Transport to construction site (A4)

N	1 Malue	11
Name	Value	Unit
Transport distance	360	km
Means of transport	truck	
Capacity utilisation (including empty runs)	61	%

Assembly (A5)

Name	Value	Unit
Loss of material	2	%
Transport distance to landfilling	50	km
Output substances following waste treatment on site - loss of material	3,04	kg
Output substances following waste treatment on site - PE-foil	1.65	kg
Output substances following waste treatment on site - wooden pallets	7,87	kg
Output substances following waste treatment on site - paper/cardboard	0,34	kg
Output substances following waste treatment on site - EPS-packaging	0,0048	kg

The use phase of mineral wool insulation materials depends on the respective application and has not been declared. During use, no expenses for inspection, maintenance, servicing, repair or replacement are required. The following table shows the average service lives according to *BBSR 2017*.

Service lifes according to BBSR 2017

Name	Value	Unit	
Code 335.611: Cavity wall	≥ 50	а	
insulation	≥ 30	a	
Code 335.641: External thermal			
insulation composite system	40	а	
(ETICS)			
Code 345.316: Special cladding:	≥ 50		
Thermal insulation (interior)	≥ 50	а	
Code 352.121: Impact sound	≥ 50	а	
insulation	≥ 30	a	
code 352.122: Floor insulation,	≥ 50	а	
including insulation of the top floor	≥ 30	a	
Code 353.421: Insulation of the	≥ 50	а	
cellar ceiling	≥ 30	a	
Code 363.531: Insulation above	≥ 50		
and between rafters	≥ <u></u> 00	а	
Code 364.211: Insulation above,	≥ 50		
between and under rafters	≥ <u></u> 00	а	

End-of-Life (C1-C4)

Name	Value	Unit
Collected separately	152	kg
Landfilling	152	kg



5. LCA: Results

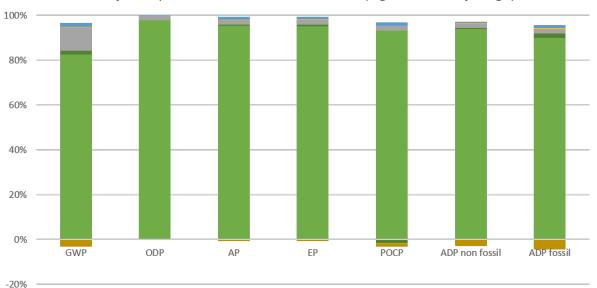
The following table contains the LCA results for a declared unit of 1 m³ unfaced mineral wool insulation material with a declared bulk density of 152 kg/m³ (high bulk density range > 120 kg/m³).

PRODUCT STAGE CONSTRUCTI ON PROCESS STAGE USE STAGE END OF LIFE STAGE Bend of Life STAGE Image: Stage of the sta				F THE NOT F			OUND	ARY (X = IN	CLUD	ED IN	LCA;	MND =	MOD	ULE N	OT DE	CLARED;
A1 A2 A3 A4 A5 B1 B2 B3 B4 B5 B6 B7 C1 C2 C3 C4 D X X X X X MIND MIND MIND MIND MIND X MIND X	PROE	PRODUCT STAGE CONSTRUCTI ON PROCESS USE STAGE												LOADS BEYOND THE SYSTEM			
X X X X X X X X X X X X X X X X X X X MND MND MND MND X X X Resources of the construction	Raw material supply	Transport	Manufacturing	Transport from the gate to the site	Assembly	Use	Maintenance Repair		Replacement	Refurbishment		Operational water use	De-construction demolition	Transport		Disposal	Reuse- Recovery- Recycling- potential
RESULTS OF THE LCA - ENVIRONMENTAL IMPACT according to EN 15804+A1: 1 m³ mineral wool insulation material (152 kg/m³) Parameter Unit A1-A3 A4 A5 C2 C4 D Global warming potential [kg CO_FEq] 1.73E+2 3.24E+0 2.21E+1 4.50E+1 3.79E+0 -6.78E+0 Depletion potential of the stratospheric ozone layer [kg CO_FEq] 1.73E+2 3.24E+0 2.21E+1 4.50E+1 3.79E+0 -6.77E+3 Eutrophication potential of and and water [kg GO_Q}E-G] 1.10E+0 4.79E-3 2.22E+2 6.60E+4 1.48E+3 -1.04E+3 Formation potential for non-fosal mesources [kg gPD_Q) ^b =G] 1.38E-3 1.16E-3 1.33E-3 -1.50E+4 9.99E+4 -7.90E+4 Abloid depletion potential for non-fosal mesources [kg] 1.98E+3 4.38E+1 4.41E+1 6.06E+0 2.99E+1 -9.52E+1 RESULTS OF THE LCA - INDICATORS TO DESCRIBE RESOURCE USE according to EN 15804+A1: 1 m³ mineral wool insulation material (152 kg/m³) 1.98E+3 4.36E+1 1.40E+2 3.52E-1 3.99E+0 -2.58E+1 Renewable primary energy as energy	A1	A2	A3	A4	A5	B1	B2	B3	B4	B5	B6	B7	C1	C2	C3	C4	D
Insulation material (152 kg/m²) Parameter Unit A1-A3 A4 A5 C2 C4 D Global varming potential [kg CO-Eq] 1.73E+2 3.24E+0 2.21E+1 4.50E+1 3.70E+0 6.67E+0 Depletion potential of the statospheric ozone layer [kg CO_Eq] 1.56E+10 8.05E+16 1.11E+11 1.12E+16 1.14E+14 -9.70E+14 Additication potential of land and value [kg CO_Eq] 1.50E+16 1.11E+11 1.12E+16 1.14E+14 -9.70E+14 Formation potential of the statospheric ozone photochemical wideling to potential for non-fossil resources [kg (PC_Q)^2+Eq] 1.39E+1 1.01E+0 4.79E+3 1.22E+2 6.06E+0 2.99E+4 -7.90E+4 Abbit depletion potential for non-fossil resources [MJ] 1.98E+3 4.36E+1 4.41E+1 6.00E+0 2.39E+1 -9.52E+1 RESULTS OF THE LCA - INDICATORS TO DESCRIBE RESOURCE USE according to EN 15804+A1: 1 m³ mineral wool insulation material (152 kg/m³) Parameter Unit A1-A3 A4 A5 C2 C4 D Renewable primary energy res	X	Х	Х	X	Х	MND	MND	MNR	MNR	MNR	MND	MND	MND	Х	MND	Х	Х
Parameter Unit A1-A3 A4 A5 C2 C4 D Global warming potential [kg CO_FEq.] 1.73E+2 3.24E+0 2.21E+1 4.50E-1 3.79E+0 6.78E+0 Depletion potential of the stratespheric ozone layer [kg CO_FEq.] 1.01E+0 4.79E-31 2.22E-2 6.68E+4 1.32E+2 -7.75E-3 Eutrophication potential of the stratespheric ozone photochemical oxidants [kg CO_PEq.] 1.39E+1 1.04E-3 3.16E-3 1.45E+4 1.44E-3 -1.04E-3 Formation potential of the stratespheric ozone photochemical oxidants [kg Gb-Eq.] 3.38E-5 2.66E-7 8.07E-7 3.70E-8 2.09E-7 -1.20E-6 Abioic depletion potential for non-fossil resources [MJ] 1.39E+3 4.36E+1 4.41E+1 6.06E+0 2.03E+1 -9.52E+1 RESULTS OF THE LCA - INDICATORS TO DESCRIBE RESOURCE USE according to EN 15804+A1: 1 m ³ mineral wool insulation material ultization [MJ] 1.72E+2 2.54E+0 1.40E+2 3.52E+1 3.96E+0 -2.58E+11 Renewable primary energy as energy carrier [MJ] 1.38E+2 2.54E+0							MENT	AL IM	PACT	accor	ding t	o EN	15804+.	A1: 1	m³ mi	neral v	vool
Depletion potential of the stratospheric ozone layer [kg CFC11-Eq] 5.56E-10 8.05E-16 1.11E-11 1.12E-16 1.44E-14 9.70E-14 Acdification potential of land and water [kg (PC4) ² -Eq] 1.01E+0 4.79E-3 2.22E-2 6.66E+4 1.32E-2 -7.75E-3 Eutrophication potential of tropospheric ozone photochemical oxidants [kg (PC4) ² -Eq] 1.39E-1 1.04E-3 3.16E-3 1.45E-4 1.48E-3 -1.04E-3 Abiotic depletion potential for non-fossil resources [kg (PC4) ² -Eq] 3.83E-5 2.66E-7 8.07E-7 3.70E-8 2.09E-7 -1.20E-6 Abiotic depletion potential for non-fossil resources [MJ] 1.98E+3 4.36E+1 4.41E+1 6.06E+0 2.33E+1 -9.52E+1 RESULTS OF THE LCA - INDICATORS TO DESCRIBE RESOURCE USE according to EN 15804+A1: 1 m ² mineral wool insulation material (152 kg/m ²) -2.58E+1 -2.58E+1 -2.58E+1 Renewable primary energy as energy carrier [MJ] 1.77E+2 0.00E+0 3.52E+1 3.96E+0 -2.58E+1 Non-renewable primary energy as energy carrier [MJ] 1.67E+2 0.00E+0 3.52E+1 3.								Unit			A4		A5	c	2	C4	D
Addification potential of land and water [kg CQ_2Eq] 1.01E+0 4.79E-3 2.22E-2 6.66E-4 1.32E-2 -7.75E-3 Eutrophication potential [kg (PQ_2)^2-Eq] 1.39E-1 1.04E-3 3.16E-3 1.45E-4 1.48E-3 -1.04E-3 Abiotic depletion potential for non-fossil resources [kg Sb-Eq] 3.83E-5 2.66E-7 8.07E-7 3.70E-8 2.09E-7 -1.20E-6 Abiotic depletion potential for fossil resources [kg Jb-Eq] 3.83E-5 2.66E-7 8.07E-7 3.70E-8 2.09E-7 -9.52E+1 RESULTS OF THE LCA - INDICATORS TO DESCRIBE RESOURCE USE according to EN 15804+A1: 1 m ³ mineral wool insulation material (152 kg/m ³) -7.30E+2 3.25E+1 3.96E+0 -2.58E+1 Renewable primary energy as energy carrier [MJ] 2.72E+2 2.54E+0 1.40E+2 3.25E+1 3.96E+0 -2.58E+1 Non-renewable primary energy as energy carrier [MJ] 1.87E+2 0.00E+0 3.02E+1 3.36E+0 -2.58E+1 Non-renewable primary energy as energy carrier [MJ] 1.43E+3 4.40E+1 1.15E+2 6.12E+0 3.03E+1 -1	David																
Eutrophication potential [kg (PQ ₄)*Eq.] 1.39E-1 1.04E-3 3.16E-3 1.45E-4 1.48E-3 -1.04E-3 Formation potential of tropospheric cozene photochemical oxidants [kg ethene-Eq.] 6.00E-2 -1.08E-3 1.33E-3 -1.50E-4 9.99E-4 -7.90E-4 Abolic depletion potential for non-fossil resources [kg Sb-Eq.] 3.83E-5 2.66E-7 8.07E-7 3.70E-8 2.09E-7 -1.20E-6 Abolic depletion potential for non-fossil resources [kg] Sb-Eq.] 3.83E-5 2.66E-7 8.07E-7 3.70E-8 2.09E-7 -1.20E-6 Abolic depletion potential for non-fossil resources [MJ] 1.98E+3 4.36E+1 4.41E+1 6.06E+0 2.93E+1 9.52E+1 Reswalble primary energy as energy carrier [MJ] 2.72E+2 2.54E+0 1.40E+2 3.52E-1 3.96E+0 -2.58E+1 Non-renewable primary energy as energy carrier [MJ] 1.87E+2 0.00E+0 1.00E+0 0.00E+0 0.00	Depi																
oxidants [Ng Bit ReEV] 0.00E-2 1.00E-3 1.00E-3 1.00E-3 1.00E-4 9.99E-4 7.90E-4 Abiotic depletion potential for non-fossil resources [kg] Sb-Eq.] 3.83E-5 2.66E-7 3.07E-7 3.70E-8 2.09E-7 -1.20E-6 Abiotic depletion potential for fossil resources [MJ] 1.98E+4 4.36E+1 4.41E+1 6.06E+0 2.93E+1 -9.52E+1 RESULTS OF THE LCA - INDICATORS TO DESCRIBE RESOURCE USE according to EN 15804+A1: 1 m ³ mineral wool insulation material (152 kg/m ³) 1.07E+2 2.54E+0 1.40E+2 3.52E-1 3.96E+0 -2.58E+1 Renewable primary energy as energy carrier [MJ] 1.77E+2 2.00E+0 -1.31E+2 0.00E+0 -0.00E+0 Total use of renewable primary energy resources [MJ] 1.84E+3 4.40E+1 1.15E+2 6.12E+0 3.03E+1 -1.18E+2 Non-renewable primary energy as energy carrier [MJ] 2.58E+2 0.00E+0			Eutrophi	cation pot	ential		[kg (1.48E-3	
Abiotic depletion potential for non-fossil resources [kg Sb.Eq.] 3.83E-5 2.66E-7 8.07E-7 3.70E-8 2.09E-7 -1.20E-6 Abiotic depletion potential for fossil resources [MJ] 1.98E+3 4.36E+1 4.41E+1 6.06E+0 2.93E+1 -9.52E+1 RESULTS OF THE LCA - INDICATORS TO DESCRIBE RESOURCE USE according to EN 15804+A1: 1 m³ mineral wool insulation material (152 kg/m³) Parameter Unit A1-A3 A4 A5 C2 C4 D Renewable primary energy as energy carrier [MJ] 2.72E+2 2.54E+0 1.40E+2 3.52E-1 3.90E+0 -2.58E+1 Renewable primary energy resources [MJ] 1.67E+2 0.00E+0 -1.31E+2 0.00E+0 0.00E+0 0.00E+0 -2.58E+1 Non-renewable primary energy as material utilization [MJ] 1.84E+3 4.40E+1 1.15E+2 6.12E+0 3.03E+1 -1.18E+2 Non-renewable primary energy resources [MJ] 1.26E+2 0.00E+0 0.00E+0 0.00E+0 0.00E+0 0.00E+0 0.00E+0 0.00E+0 0.00E+0 0.00E+0	Formatio	on poten			ozone pł	notochemi	cal [kg e	[kg ethene-Eq.]		00E-2 -1.08E-3		-3	1.33E-3	-1.50E-4		9.99E-4	-7.90E-4
RESULTS OF THE LCA - INDICATORS TO DESCRIBE RESOURCE USE according to EN 15804+A1: 1 m³ mineral wool insulation material (152 kg/m³) Parameter Unit A1A3 A4 A5 C2 C4 D Renewable primary energy as energy carrier [MJ] 2.72E+2 2.54E+0 1.40E+2 3.52E-1 3.96E+0 -2.58E+1 Renewable primary energy as anterial utilization [MJ] 1.67E+2 0.00E+0 -1.31E+2 0.00E+0 0.00E+0 -2.58E+1 Non-renewable primary energy as anterial utilization [MJ] 1.87E+2 0.24E+0 9.54E+0 3.52E-1 3.96E+0 -2.58E+1 Non-renewable primary energy as material utilization [MJ] 1.84E+3 4.40E+1 1.15E+2 6.12E+0 3.03E+1 -1.18E+2 Non-renewable primary energy as material utilization [MJ] 2.10E+3 4.40E+1 4.70E+1 6.12E+0 3.03E+1 -1.18E+2 Use of non-renewable primary energy resources [MJ] 0.00E+0			tion pote	ntial for no			[k										
mineral wool insulation material (152 kg/m³) Parameter Unit A1-A3 A4 A5 C2 C4 D Renewable primary energy as energy carrier [MJ] 2.72E+2 2.54E+0 1.40E+2 3.52E-1 3.96E+0 -2.58E+1 Renewable primary energy resources as material utilization [MJ] 1.67E+2 0.00E+0 -1.31E+2 0.00E+0 0.00E+0 0.00E+0 Total use of renewable primary energy as metraja utilization [MJ] 1.84E+3 4.40E+1 1.15E+2 6.12E+0 3.03E+1 -1.18E+2 Non-renewable primary energy as metrajal utilization [MJ] 2.58E+2 0.00E+0 6.79E+1 0.00E+0																	
Parameter Unit A1A3 A4 A5 C2 C4 D Renewable primary energy as energy carrier [MJ] 2.72E+2 2.54E+0 1.40E+2 3.52E+1 3.96E+0 -2.58E+1 Renewable primary energy resources as material utilization [MJ] 1.67E+2 0.00E+0 -1.31E+2 0.00E+0 0.00E+0<									CRIB	E RES	OURC	E US	E accor	aing		158041	FA1: 1 m ^o
Renewable primary energy resources as material utilization IMJ 1.67E+2 0.00E+0 -1.31E+2 0.00E+0 0.00E+0 0.00E+0 Total use of renewable primary energy as energy carrier IMJ 4.39E+2 2.54E+0 9.54E+0 3.52E-1 3.96E+0 -2.58E+1 Non-renewable primary energy as material utilization IMJ 1.84E+3 4.40E+1 1.15E+2 6.12E+0 3.03E+1 -1.18E+2 Non-renewable primary energy as material utilization IMJ 2.58E+2 0.00E+0						si i ai (i			Unit	A1-A3		A4	A5		C2	C4	D
Total use of renewable primary energy resources [MJ] 4.39E+2 2.54E+0 9.54E+0 3.52E-1 3.96E+0 -2.58E+1 Non-renewable primary energy as material utilization [MJ] 1.84E+3 4.40E+1 1.15E+2 6.12E+0 3.03E+1 -1.18E+2 Non-renewable primary energy as material utilization [MJ] 2.58E+2 0.00E+0 -6.79E+1 0.00E+0 0.00E+0 0.00E+0 Total use of non-renewable primary energy resources [MJ] 2.10E+3 4.40E+1 4.70E+1 6.12E+0 3.03E+1 -1.18E+2 Use of secondary material [kg] 1.76E+1 0.00E+0									[MJ]								
Non-renewable primary energy as energy carrier [MJ] 1.84E+3 4.40E+1 1.15E+2 6.12E+0 3.03E+1 -1.18E+2 Non-renewable primary energy as material utilization [MJ] 2.58E+2 0.00E+0 -6.79E+1 0.00E+0 0.00E+0 0.00E+0 Total use of non-renewable primary energy resources [MJ] 2.10E+3 4.40E+1 4.70E+1 6.12E+0 3.03E+1 -1.18E+2 Use of secondary material [kg] 1.76E+1 0.00E+0 3.52E-1 0.00E+0 0.00	Re							n									
Non-renewable primary energy as material utilization [MJ] 2.58E+2 0.00E+0 -6.79E+1 0.00E+0 0.00E+0 0.00E+0 Total use of non-renewable primary energy resources [MJ] 2.10E+3 4.40E+1 4.70E+1 6.12E+0 3.03E+1 -1.18E+2 Use of secondary material [kg] 1.76E+1 0.00E+0 0.32E-1 0.00E+0 1.08E+2 2.88E+2 1.82E+2 4.11E+4 <td></td>																	
Use of secondary material [kg] 1.76E+1 0.00E+0 3.52E-1 0.00E+0 0.00E+0<																	
Use of renewable secondary fuels [MJ] 0.00E+0 0		Total use					sources										
Use of non-renewable secondary fuels [MJ] 0.00E+0 0.00E+0 9.16E-1 0.00E+0 <																	
Use of net fresh water [m³] 4.70E-1 2.96E-3 5.18E-2 4.11E-4 7.63E-3 -2.99E-2 RESULTS OF THE LCA – WASTE CATEGORIES AND OUTPUT FLOWS according to EN 15804+A1: 1 m³ mineral wool insulation material (152 kg/m³) Parameter Unit A1-A3 A4 A5 C2 C4 D Hazardous waste disposed [kg] 4.33E-6 2.04E-6 1.44E-7 2.83E-7 4.61E-7 -4.70E-8 Non-hazardous waste disposed [kg] 1.21E+1 6.98E-3 3.40E+0 9.70E-4 1.52E+2 -5.46E-2 Radioactive waste disposed [kg] 0.00E+0 0.00E+0 </td <td></td> <td>l</td> <td></td> <td></td> <td></td> <td></td> <td>;</td> <td></td> <td></td> <td>0.00E+</td> <td>0 0.0</td> <td></td> <td></td> <td></td> <td></td> <td></td> <td></td>		l					;			0.00E+	0 0.0						
1 m³ mineral wool insulation material (152 kg/m³) Parameter Unit A1-A3 A4 A5 C2 C4 D Hazardous waste disposed [kg] 4.33E-6 2.04E-6 1.44E-7 2.83E-7 4.61E-7 -4.70E-8 Non-hazardous waste disposed [kg] 1.21E+1 6.98E-3 3.40E+0 9.70E-4 1.52E+2 -5.46E-2 Radioactive waste disposed [kg] 0.22E-2 8.12E-5 1.05E-3 1.13E-5 3.44E-4 -8.83E-3 Components for re-use [kg] 0.00E+0 0.0								[m ³]	4.70E-	1 2.	96E-3	5.18E-2	4.		7.63E-	3 -2.99E-2	
Hazardous waste disposed [kg] 4.33E-6 2.04E-6 1.44E-7 2.83E-7 4.61E-7 -4.70E-8 Non-hazardous waste disposed [kg] 1.21E+1 6.98E-3 3.40E+0 9.70E-4 1.52E+2 -5.46E-2 Radioactive waste disposed [kg] 4.23E-2 8.12E-5 1.05E-3 1.13E-5 3.44E-4 -8.83E-3 Components for re-use [kg] 0.00E+0 0.00E+0 0.00E+0 0.00E+0 0.00E+0 0.00E+0 0.00E+0 Materials for recycling [kg] 0.00E+0 <										OUT	PUT F	LOW	S accor	ding t	o EN 1	15804+	·A1:
Non-hazardous waste disposed [kg] 1.21E+1 6.98E-3 3.40E+0 9.70E-4 1.52E+2 -5.46E-2 Radioactive waste disposed [kg] 4.23E-2 8.12E-5 1.05E-3 1.13E-5 3.44E-4 -8.83E-3 Components for re-use [kg] 0.00E+0		Parameter					Unit	A1-A3	;	A4	A5		C2	C4	D		
Radioactive waste disposed [kg] 4.23E-2 8.12E-5 1.05E-3 1.13E-5 3.44E-4 -8.83E-3 Components for re-use [kg] 0.00E+0 0																	
Components for re-use [kg] 0.00E+0																	
Materials for recycling [kg] 0.00E+0 0.00E+0 3.47E-1 0.00E+0 0.00E+0 0.00E+0 Materials for energy recovery [kg] 0.00E+0 <																	
Exported electrical energy [MJ] 0.00E+0 0.00E+0 2.95E+1 0.00E+0 0.00E+0													3.47E-1	0.			
									[kg]					-			
	L		LX		annai Cille	·9)		I	[IVIO]	0.002-	0 0.0		J.20LT	. 0.		0.0021	

6. LCA: Interpretation

The following interpretation contains a summary of the LCA results referenced to a declared unit of 1 m³ unfaced mineral wool insulation material.





Life cycle impact assessment of mineral wool (high bulk density range)

■ A1-A3 ■ A4 ■ A5 ■ C2 ■ C4 ■ D

The comparison of the product's life cycle phases shows a clear dominance of the production phase of mineral wool (modules A1-A3) in all environmental impact categories. Regarding the contribution of biogenic emissions to climate change (GWP-biogenic), the carbon storage effect of packaging made from renewable raw materials is visible as a negative value in modules A1-A3. During energy recovery of the packaging in module A5, the stored carbon is released again in terms of a closed carbon balance.

The direct emissions from the production processes of the products at the members' sites can be identified as the main influencing factor of the potential contribution

7. Requisite evidence

7.1 Biopersistence

The biopersistence of the declared mineral wool fibres is proven by the *RAL* quality mark "Products made of mineral wool" under the registration number *RAL-GZ* 388. The requirements of *RAL-GZ* correspond to the exemption criteria of the *ChemVerbotsV* (Appendix 1 to § 3 entry 4 column 3) and the *GefStoffV* (Appendix II to § 16 paragraph 2 number 5).

Compliance with the requirements of the *CLP Regulation* (Note Q) is verified by the EUCEB quality mark.

7.2 Radioactivity

There are currently no legally defined limit values for the assessment of the radioactivity of building materials in Germany. The nuclides found during measurements are naturally occurring radioactive substances. No artificial radioactive substances were found. to climate change (fossil), acidification, eutrophication and photochemical ozone creation. The potential contribution to climate change, is additionally influenced by the upstream chains of the energy used in production (electricity, natural gas, coke, etc.).

The supply chains of the raw materials and energy sources used represent the dominant factors in the other environmental indicators considered. In particular, the potential abiotic fossil resource use is dominated by the provision of the electrical energy used and the upstream chain of the respective energy sources.

7.3 Leaching

Not relevant, as the products are not used in areas permanently exposed to water.

7.4 Formaldehyde- and VOC-emissions

The results are based on the laboratory tests commissioned by the manufacturers.

AgBB results overview (28 days [µg/m³])

Name	Value	Unit
TVOC (C6 - C16)	<= 1	mg/m³
Total SVOC (C16 - C22)	<= 0,1	mg/m³
R (dimensionless)	< 1	
VOC without NIK	<= 0,1	mg/m³
Carcinogens	<= 0,001	mg/m³
Formaldehyde	<= 60	µg/m³

AgBB results overview (3 days [µg/m³])

Name	Value	Unit
TVOC (C6 - C16)	<= 10	mg/m³
Carcinogens	<= 0,01	mg/m³

Further information on formaldehyde emissions according to *EN 16516* in 2.4.



8. References

Standards

DIN 4108-4

DIN 4108-4:2020-11, Thermal insulation and energy economy in buildings – Part 4: Hygrothermal design values.

DIN 4108-10

DIN 4108-10:2015-12, Thermal insulation and energy economy in buildings – Part 10: Application-related requirements for thermal insulation materials - Factory made products.

EN 13501-1

DIN EN 13501-1:2019-05, Fire classification of construction products and building elements - Part 1: Classification using data from reaction to fire test.

EN 13162

DIN EN 13162:2015-04, Thermal insulation products for buildings - Factory made mineral wool (MW) products - Specification.

EN 14064-1

DIN EN 14064-1:2019-04, Thermal insulation products for buildings - In-situ formed loose-fill mineral wool (MW) products – Part 1: Specification for the loose-fill products before installation.

EN 14303

DIN EN 14303:2016-08, Thermal insulation products for building equipment and industrial installations -Factory made mineral wool (MW) products -Specification.

EN 15804

EN 15804:2012-04+A1 2013, Sustainability of construction works - Environmental product declarations - Core rules for the product category of construction products.

EN 16516

DIN EN 16516:2020-10, Construction products: Assessment of release of dangerous substances -Determination of emissions into indoor air.

EN 16733

DIN EN 16733:2016-07, Reaction to fire tests for building products - Determination of a building product's propensity to undergo continuous smouldering.

EN 16783

DIN EN 16783:2017-07, Thermal insulation products -Product category rules (PCR) for factory made and insitu formed products for preparing environmental product declarations.

ISO 9001

DIN EN ISO 9001:2015-11, Quality management systems - Requirements.

ISO 14001

DIN EN ISO 14001:2015-11, Environmental management systems - Requirements with guidance for use.

ISO 14025

DIN EN ISO 14025:2011-10, Environmental labels and declarations - Type III environmental declarations - Principles and procedures.

ISO 14044

DIN EN ISO 14044:2006-10, Environmental management – Life cycle assessment – Requirements and guidelines.

ISO 15686

ISO 15686, Buildings and constructed assets - Service life planning, various parts.

Further references

AgBB

Ausschuss zur gesundheitlichen Bewertung von Bauprodukte (AgBB) (Committee for health-related evaluation of building products): Vorgehensweise bei der gesundheitlichen Bewertung der Emissionenvon flüchtigen organischen Verbindungen (VOC und SVOC) aus Bauprodukten.

AGI-Q 132

AGI worksheet Q132 on stone wool as insulation material for industrial installations, Arbeitsgemeinschaft Industriebau e.V., Bensheim, December 2016.

AVV

Waste Catalogue Ordinance (German designation: Abfallverzeichnisverordnung – AVV) of 10 December 2001 (Federal Law Gazette I p. 3379), last amended by Article 1 of the Ordinance of 30 June 2020 (Federal Law Gazette I p. 3005).

BBSR 2017

Service life of building components for lifecycle analysis in accordance with BNB, version dated 24 February 2017.

Biocidal Products Regulation

Regulation (EU) No 528/2012 of the European Parliament and of the Council of 22 May 2012 concerning the making available on the market and use of biocidal products.

ChemVerbotsV

Chemicals Prohibition Ordinance (German designation: Chemikalien-Verbotsverordnung – ChemVerbotsV) of 20 January 2017 (Federal Law Gazette I p. 94; 2018 I p. 1389), last amended by Article 300 of the Ordinance of 19 June 2020 (Federal Law Gazette I p. 1328).

CLP Regulation

Regulation (EC) No 1272/2008 of the European Parliament and of the Council of 16 December 2008 on classification, labelling and packaging of substances and mixtures, last amended by Commission Delegate Regulation (EU) No 2020/217 of 4 October 2019 (OJ L 44, 18.02.2020, p. 1-14).

DGUV Information 213-031

Deutsche Gesetzliche Unfallversicherung e. V.: DGUV Information 213-031 "Activities with mineral wool



insulation materials (glass wool, stone wool)", July 2019.

EAD 040729-00-1201

European Assessment Document (EAD) 040729-00-1201, Thermal insulation made of loose fill mineral wool, September 2017.

ECHA Candidate List

Candidate List of Substances of Very High Concern (ECHA Candidate List) of 16 January 2020, published in accordance with Article 59(10) of the REACH Regulation Helsinki: European Chemicals Agency.

EUCEB

European Certification Board for mineral wool products.

EURIMA

EURIMA, 2019. Common Scenarios for developing LCA for mineral wool. A EURIMA internal Document. Version 1. 09.09.2019.

GaBi

GaBi 10, Software-System and Database for Life Cycle Engineering. DB v8.7 2020.2. Sphera, 1992-2020. Available at: http://documentation.gabi-software.com.

GefStoffV

Ordinance on Hazardous Substances (German designation: Gefahrstoffverordnung – GefStoffV) of 26 November 2010 (Federal Law Gazette I p. 1643, 1644), last amended by Article 148 of the Law of 29 March 2017 (Federal Law Gazette I p. 626).

IBU 2016

Institut Bauen und Umwelt e.V.: General Programme Instructions for the Preparation of EPDs at the Institut Bauen und Umwelt e.V., Version 1.1 Institut Bauen und Umwelt e.V., Berlin www.ibu-epd.com

Insulation KEYMARK Scheme Rules 2.1

European INSULATION KEYMARK Scheme for Thermal Insulation Products; Revision: 2.1, CEN, September 2019.

PCR Part A

Institut Bauen und Umwelt e.V. (IBU), 2019. Product Category Rules for Building-Related Products and Services. Part A: Calculation Rules for the Life Cycle Assessment and Requirements on the Project Report. Version 1.8. Berlin, 04.07.2019.

PCR: Mineral insulating materials

Institut Bauen und Umwelt e.V., 2019. Product Category Rules for Building-Related Products and Services. Part B: Requirements on the EPD for Mineral insulating materials. Version 1.7 Berlin, 08.01.2019.

RAL

RAL Deutsches Institut für Gütesicherung und Kennzeichnung.

RAL-GZ 388

RAL-GZ 388:2017-08 Erzeugnisse aus Mineralwolle - Gütesicherung. Mineral Wool Quality Seal.

TA Luft

First General Administrative Regulation on the Federal Imission Protection Act (Technical Instructions on Air Quality Control – TA Luft) of 24 July 2002 (Joint Ministerial Gazette 2002 p. 511-605).

UBA-Text 30/94

Federal Environment Agency (Ed.): Investigations on indoor contamination by fibrous fine dust from installed mineral wool products; UBA text 30/94, Federal Environmental Agency (Umweltbundesamt – UBA), 1994, Berlin.

VDI 2055

Thermal insulation of heated and refrigerated operational installations.

Regulation (EU) No 305/2011 (CPR)

Regulation (EU) No 305/2011 of the European Parliament and of the Council of 9 March 2011 laying down harmonised conditions for the marketing of construction products and repealing Council Directive 89/106/EEC.

2014/955/EU

Commission Decision 2014/955/EU of 18 December 2014 amending Decision 2000/532/EC on the list of waste pursuant to Directive 2008/98/EC.

Institut Bauen und Umwelt e.V.	Publisher Institut Bauen und Umwelt e.V. Panoramastr. 1 10178 Berlin Germany	Tel Fax Mail Web	+49 (0)30 3087748- 0 +49 (0)30 3087748- 29 info@ibu-epd.com www.ibu-epd.com
Institut Bauen und Umwelt e.V.	Programme holder Institut Bauen und Umwelt e.V. Panoramastr 1 10178 Berlin Germany	Tel Fax Mail Web	+49 (0)30 - 3087748- 0 +49 (0)30 – 3087748 - 29 info@ibu-epd.com www.ibu-epd.com
Daxner&Merl sustainability strategy responsibility	Author of the Life Cycle Assessment Daxner & Merl GmbH Lindengasse 39/8 1070 Wien Austria	Tel Fax Mail Web	+43 676 849477826 +43 42652904 office@daxner-merl.com www.daxner-merl.com
FMI Fachverband Mineralwolleindustrie e.V.	Owner of the Declaration FMI Fachverband Mineralwolleindustrie e.V. Friedrichstraße 95 10117 Berlin Germany	Tel Fax Mail Web	0049 30 27594452 0049 30 28041956 info@fmi-mineralwolle.de www.fmi-mineralwolle.de